## Telehealthcare for asthma: a Cochrane review

Susannah McLean MBBS MSc, David Chandler MBChB, Ulugbek Nurmatov MD PhD, Joseph Liu PhD, Claudia Pagliari BSc PhD, Josip Car MD PhD, Aziz Sheikh MSc MD

## Abstract -

**Background:** Telehealthcare has the potential to provide care for long-term conditions that are increasingly prevalent, such as asthma. We conducted a systematic review of studies of telehealthcare interventions used for the treatment of asthma to determine whether such approaches to care are effective.

Methods: We searched the Cochrane Airways Group Specialised Register of Trials, which is derived from systematic searches of bibliographic databases including CENTRAL (the Cochrane Central Register of Controlled Trials), MEDLINE, Embase, CINAHL (Cumulative Index to Nursing and Allied Health Literature) and PsycINFO, as well as other electronic resources. We also searched registers of ongoing and unpublished trials. We were interested in studies that measured the following outcomes: guality of life, number of visits to the emergency department and number of admissions to hospital. Two reviewers identified studies for inclusion in our meta-analysis. We extracted data and used fixedeffect modelling for the meta-analyses.

**Results:** We identified 21 randomized controlled trials for inclusion in our analysis. The methods of telehealthcare intervention these studies investigated were the telephone and video- and Internet-based models of care. Meta-analysis did not show a clinically important improvement in patients' quality of life, and there was no significant change in the number of visits to the emergency department over 12 months. There was a significant reduction in the number of patients admitted to hospital once or more over 12 months (risk ratio 0.25 [95% confidence interval 0.09 to 0.66]).

**Interpretation:** We found no evidence of a clinically important impact on patients' quality of life, but telehealthcare interventions do appear to have the potential to reduce the risk of admission to hospital, particularly for patients with severe asthma. Further research is required to clarify the cost-effectiveness of models of care based on telehealthcare.

There has been an increase in the prevalence of asthma in recent decades,<sup>1-3</sup> and the Global Initiative for Asthma estimates that 300 million people worldwide now have the disease.<sup>4</sup> The highest prevalence rates (30%) are seen in economically developed countries.<sup>5-8</sup> There has also been an increase in the prevalence of asthma affecting both children and adults in many economically developing and transition countries.<sup>9-11</sup>

Asthma's high burden of disease requires improvements in access to treatments.<sup>7,12,13</sup> Patterns of help-seeking behaviour are also relevant: delayed reporting is associated with morbidity and the need for emergency care.

It is widely believed that telehealthcare interventions may help address some of the challenges posed by asthma by enabling remote delivery of care, facilitating timely access to health advice, supporting self-monitoring and medication concordance, and educating patients on avoiding triggers.<sup>14–16</sup> The precise role of these technologies in the management of care for people with long-term respiratory conditions needs to be established.<sup>17</sup>

The objective of this study was to systematically review the effectiveness of telehealthcare interventions among people with asthma in terms of quality of life, number of visits to the emergency department and admissions to hospital for exacerbations of asthma.

### Methods

#### Population

We included trials that had involved both children and adults. We were interested in randomized controlled trials done in both family practice and hospital settings. Studies had to involve participants who had received a diagnosis of asthma from a physician. Studies involving people with chronic obstructive pulmonary disease were excluded, as they are being included in a separate **Competing interests:** See end of article for competing interests.

This article has been peer reviewed.

Correspondence to: Dr. Aziz Sheikh, aziz.sheikh@ed.ac.uk

*CMAJ* 2011. DOI:10.1503 /cmaj.101146

An earlier version of this article appeared in *Cochrane Database Syst Rev* 2010;(10):CD007717. Cochrane reviews are updated regularly as new evidence emerges and in response to feedback. The Cochrane Library (www.thecochranelibrary .com) should be consulted for the most recent version of the review. systematic review.<sup>17</sup>No studies were excluded on the basis of age, sex, race, ethnicity or language spoken by the participants.

#### Intervention

Our conceptual definition of telehealthcare, as adapted from Miller,<sup>18</sup> is "the provision of personalized healthcare at a distance." This constitutes the following three factors: information obtained from the patient, whether by conversation, video, electrocardiography, oxygen saturation, etc., that details the patient's condition; electronic transfer of this information to a health care professional over a distance; and personalized feedback tailored to the patient and provided by a health care professional who exercises clinical skills and judgement.

"At a distance" refers to health care that uses a tool of distance communication that works without the simultaneous physical presence of the participants in the interaction. According to this definition, the technology used might be the telephone, e-mail, the internet or any other networked or mobile device. The novelty or sophistication of the technology is irrelevant. Feedback from the health care professional to the patient could be synchronous or asynchronous (i.e., by store-and-forward technology, in which a patient's data are kept in an electronic repository and forwarded to a health care professional on request); we also stipulated that the health care professional should provide advice tailored to the consulting patient.

#### Comparison

In most instances, telehealthcare was compared with face-to-face usual care. However, in some studies, the control arm also involved an increase in the frequency or intensity of contact between health care professionals and patients.

#### Outcomes

The outcomes studied included process measures and clinical parameters. The key outcomes included asthma-specific quality of life as measured by the Juniper scale, the risk of one or more visits to the emergency department for asthma over 12 months, and the number of patients with one or more admissions to hospital over 12 months.

#### Identifying studies for inclusion

We identified randomized controlled trials using the Cochrane Airways Group Specialised Register of Trials, which is derived from systematic searches of the following bibliographic databases: CENTRAL (the Cochrane Central Register of Controlled Trials), MEDLINE, Embase, CINAHL (Cumulative Index to Nursing and Allied Health Literature) and PsycINFO. Manual searches of respiratory journals and abstracts from meetings also contribute to the Cochrane Airways Group Specialised Register of Trials. All records in the register that had been coded as "asthma" were searched using the telehealthcare terms specified in Appendix 1 (available at www.cmaj.ca /lookup/suppl/doi:10.1503/cmaj.101146/-/DC1).

#### Extraction and management of data

The following data were extracted from the included studies by one reviewer and independently checked by a second reviewer: country and setting; the design of the study; the number of participants, their mean ages and the range of ages; a description of the intervention being investigated and of how the control group was managed; measures of symptoms (see Table 1 and Appendix 2 [available at www.cmaj.ca /lookup/suppl/doi:10.1503/cmaj.101146/-/DC1]); quality of life; use of the health care system, such as visits to the emergency department or admissions to hospital; cost data (from the perspective of the health care provider); monitoring of peak expiratory flow and patient diaries; patient's forced expiratory volume in one second and forced vital capacity; patient satisfaction; a description of adverse events; and patient withdrawal from the study.

#### Analysis

We assessed the risk of bias in each trial using the methods detailed in the *Cochrane Handbook for Systematic Reviews of Interventions*.<sup>19</sup>

We calculated summary statistics for our primary outcomes. We calculated risk ratios (RRs) for the dichotomous variables: for the asthmarelated quality of life score, a continuous variable, we calculated mean differences. We used the authors' published data. To create forest plots, data had to be compatible across studies. For example, for quality of life, we included only studies that reported using the Juniper scale; for visits to the emergency department, we included only studies with results that could be summarized into the variable of the number of patients with one or more visits to the emergency department over 12 months of follow-up. In this way, we produced meaningful comparative data across studies. We also included raw data in our analyses where it was supplied to us by the authors. The data from all studies (i.e., whether it was possible to include these data in the meta-analysis or not) are summarized in Appendix 2, which provides an overview of the results from all of the eligible studies.

We assessed the statistical heterogeneity between studies and the likely impact of this heterogeneity on our meta-analysis using the P statis-

Study	No. of participants; country; setting	Intervention studied	Main outcomes
Barbanel et al. <sup>20</sup>	24 adults with asthma; UK; socioeconomically deprived setting in London	Telephone	Score on the North of England Asthma Symptoms Scale at baseline and after 3 mo
Bynum et al. <sup>21</sup>	36 adolescents with asthma; US; socioeconomically deprived setting in rural Arkansas	Vide o conferencing	Checklist of the patient's technique for using a metered dose inhaler and patient's level of satisfaction with the technology
Chan et al. <sup>22</sup>	120 children with asthma; US; army medical center pediatric clinic in Honolulu, Hawaii	Video conferencing	Adherence to treatment (e.g., patient's use of inhaled corticosteroids), diary of disease control (e.g., use of rescue therapy), patient's quality-of-life scores, number of visits to the emergency department, number of admissions to hospital, patient's technique when using an inhaler
Chatkin et al. <sup>23</sup>	271 people with asthma aged ≥ 12 yr; Brazil; Porto Alegre	Telephone	Adherence to treatment measured according to number of doses from a dry- powder disk inhaler
Clark et al. <sup>24</sup>	808 adult women with asthma; US; University of Michigan Health System	Telephone	Symptoms (e.g., days and nights of work or study missed due to asthma), number of visits to the emergency department, number of admissions to hospital, number of unscheduled urgent visits to clinics, number of scheduled visits to clinics, questions related to patient's sex (e.g., relationship between symptoms and menstrual cycle, use of contraceptive medications), patient's quality of life, self confidence in managing asthma
Cruz-Correia et al. <sup>25</sup>	21 adults with asthma; Portugal; Porto	Internet	Patient opinions of technologies, time taken to fill in diaries, adherence to monitoring tools
de Jongste et al. <sup>36</sup>	150 children with asthma aged 6–18 yr ; Italy and the Netherlands; hospital care or academic centres in Padua, Italy, and Rotterdam, the Netherlands	Other networked system	Expired nitric oxide before and after treatment with salbutamol at 3, 12, 21 and 30 w; carer's quality of life; adverse events
Donald et al. <sup>27,28</sup>	71 adults with asthma aged 18–55 yr; Australia; hospital in Victoria, Australia	Telephone	Admissions to hospital, ownership of peak expiratory flow meter, a plan for management of care, use of the health care system, days lost from work or study, exacerbations requiring the use of oral corticosteroids
Gruffydd-Jones et al. <sup>29</sup>	194 patients with asthma aged 17–70 yr; UK; family practice	Telephone	Responses to a six-question questionnaire on asthma control (symptoms), asthma- specific quality of life, exacerbations, economic evaluation from the perspective of the health service
Guendelman et al. <sup>30</sup>	134 children with asthma aged 8–16 yr; US; primary care facility in California	Other networked system	Symptoms including coughing and wheezing, number of days of school missed due to asthma, peak expiratory flow rate, use of the health care system (number of visits to the emergency department or admissions to hospital)
Jan et al. <sup>31</sup>	164 children with asthma aged 6–12 yr; Taiwan; university medical centre	Other networked system	Peak expiratory flow rate (recorded in asthma diaries, morning and night), symptoms (Childhood Asthma Control Test at baseline and after 12 w), patient's quality of life, caregiver's knowledge
Khan et al. <sup>22</sup>	310 children; Australia; patients had been discharged from a hospital emergency department in Sydney	Telephone	Symptoms (number of days patient had a wheeze in the last 3 mo), possession and use of a written action plan for asthma, use of preventive medication, patient's knowledge of asthma, parental quality of life, number of visits to family physician or specialist

Table 1: Descriptions c	Table 1: Descriptions of the 21 studies included in the meta-analysis (part 2 of 2)	rt 2 of 2)	
Study	No. of participants; country; setting	Intervention studied	Main outcomes
Kokubu et al. <sup>33</sup>	53 adults with asthma; Japan; patients who had visited the emergency department due to asthma more than twice in the last year	Other networked system	Number of visits to emergency department, ability to perform activities of daily living, adherence to testing lung function and transmission of data
Kokubu et al. <sup>34</sup>	75 adults with asthma; Japan; multicentre trial involving 17 medical institutions (patients were selected if they had visited the night emergency department three or more times in one year despite treatment with oral corticosteroids)	Other networked system	Number of admissions to hospital, adherence to measurement of peak expiratory flow and to medications, quality of life, economic effectiveness of telehealthcare intervention
Ostojic et al. <sup>s</sup>	16 patients with asthma; Croatia; a respiratory clinic	Text messaging	Tests of pulmonary function; patients' daily records of peak expiratory flow rate, symptoms and variability; use of asthma medication; cost and reliability of text messaging (validated against patient diaries)
Pinnock et al. <sup>36,37</sup>	278 adults with asthma; UK; all had requested a prescription for a bronchodilator inhaler in the last 6 mo, and none had received a review of their asthma in a general practice in the last 11 mo	Telephone	Proportions of patients reviewed in each arm of study within three months of randomization, length of consultation, asthma morbidity, quality of life, patient satisfaction with the review consultation, costs of respiratory care from the perspective of the health service, cost of the review service, cost per consultation
Pinnock et al. <sup>38</sup>	1809 adults with asthma; UK; single large general practice spread across three sites	Telephone	Proportion of patients who had an asthma review; asthma morbidity; impact of consultation on patient's ability to self-manage asthma; adverse events; time, cost and mode of review
Rasmussen et al. <sup>39</sup>	300 people with asthma; Denmark; recruited directly from the community in Copenhagen	Internet	Patient's quality of life, self-care for asthma, smoking, level of education, salary, days taken as sick leave and number of admissions to hospital, severity of symptoms, current use of medication, lung function at baseline and 6 mo later, responsiveness of airways after dose of methacholine
van der Meer et al. <sup>40</sup>	200 adults with asthma aged 18–50 yr; the Netherlands; Leiden	Choice of text messaging or Internet	Responses to a 12-item questionnaire on consumer knowledge of asthma, patient's technique using an inhaler, number of changes in medications per patient, number of visits to a physician, number of contacts by telephone and Web communication, asthma-related quality of life, symptoms (e.g., responses to the Asthma Control Questionnaire, number of days free of symptoms)
Vollmer et al. <sup>41</sup>	6948 adults; US; patients were listed on a health insurer's registry as having asthma or had been given antiasthma medication for at least 180 d in Portland, Oregon	Telephone	Responses to surveys mailed by the insurer to a random sample of 549 members of a health plan for indicative results (83% rate of response), use of the health care system, use of medication (e.g., frequency), patient's quality of life
Willems et al. <sup>42,49,44</sup>	56 children with asthma aged ≥ 7 yr and 53 adults with asthma; the Netherlands; a hospital in Maastricht	Other networked system	Spirometry data, clinical symptoms (scored in patient diaries), patient's quality of life, use of the health care system, self-reported use of medication
Note: UK = United Kingdom, US = United States.	, US = United States.		

tic.<sup>19</sup> Where *P* was 40% or less, we used a fixedeffect model. We used a random-effects model if the impact of the statistical heterogenity was high (i.e., P > 40%). Pooled data were presented graphically with forest plots. We planned subgroup analyses according to the type of technology used for telehealthcare. We used funnel plots to assess possible bias in reporting and publication (data available upon request from the authors).

## Results

#### **Description of studies**

Our searches identified 525 abstracts. Initially, 76 reports had seemed possibly relevant, but 21 trials (25 reports) were included after thorough full-text review. Appendix 1 details our search strategy, which is illustrated by a PRISMA flow chart in Figure 1. A description of the studies we included is given in Table 1.<sup>20-44</sup> Two studies had to be translated from Japanese, and one study was translated from Italian. It was only possible to obtain partial translations of the Japanese reports. In addition, we found 14 ongoing trials that have reported preliminary findings in abstract form and 21 trials that have yet to report in any format.

#### Telehealthcare interventions studied

The most common model of intervention studied was an initial face-to-face introduction with follow-up exchanges between patient and health care professional using a telephone, the Internet or text messages. Seven studies applied this format.<sup>20,24,27,30,31,35,42</sup>

### Risk of bias in the included studies

A summary of the risk of bias in the included studies can be seen in Appendix 3 (available at www .cmaj.ca/lookup/suppl/doi:10.1503/cmaj.101146 /-/DC1).

#### **Effectiveness of telehealthcare**

The impact of telehealthcare interventions on the quality of life of people with asthma was assessed in 14 trials.<sup>22,24,26,28,29,31,32,34,38–42,45</sup> We did a metaanalysis of the nine studies that used Juniper's validated quality-of-life questionnaires (Figure 2A). None of the studies that looked at quality of life reported a clinically important difference (i.e., a difference of more than 0.5 points on the Juniper questionnaire). Pooling the data from nine of these studies showed a statistically significant mean difference of 0.08 (95% CI 0.01 to 0.16).

Subgroup analyses were done for the telephone-only studies and for the studies looking at all other technologies. The five telephoneonly studies pooled to give a mean difference of 0.04 (95% CI –0.05 to 0.12, Figure 2B). The four studies looking at all other technologies pooled to give a greater mean difference of 0.21 (95% CI 0.07 to 0.34, Figure 2C); however, this difference is still less than the minimum clinically significant difference.

Ten studies (published in 11 reports) reported data on visits to the emergency department.<sup>22,24,27,30,32,34,36,39,41,42,46</sup> The effect of telehealthcare interventions on the number of patients with one or more visits to the emergency department over 12 months is shown in Figure 3. This meta-analysis included five trials representing 619 patients.<sup>22,27,34,39,42</sup> It revealed a nonsignificant increase in RR of one or more visits to the emer-

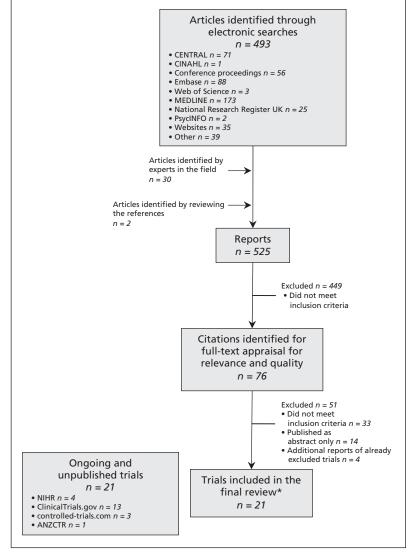


Figure 1: Identification of relevant literature on the use of telehealthcare for the treatment of asthma. ANZCTR = Australian New Zealand Clinical Trials Registry, CENTRAL = the Cochrane Central Register of Controlled Trials, CINAHL = Cumulative Index to Nursing and Allied Health Literature, NIHR = National Institutes of Health Research.\*The 21 trials included in the final review were published across 25 reports.

gency department (RR 1.04 [95% CI 0.84 to 1.28]).

Six studies presented data on admissions to hospital.<sup>22,28,30,34,35,39</sup> For two studies,<sup>30,35</sup> these admissions occurred over three months. For the remaining four studies, admissions to hospital were recorded as having occurred over 12 months.

For the two studies that provided data on outcomes at three months, meta-analysis showed high heterogeneity ( $I^2 = 78\%$ ), so the analysis was done using random effects (RR 0.91 [95% CI 0.07 to 12.69], Figure 4A). The confidence intervals were

very wide, suggesting that it is difficult to draw any firm conclusion regarding the risk of admission to hospital over three months in the telehealthcare group versus the control group.

Meta-analysis of the four studies that reported the number of patients admitted to hospital once or more within 12 months of randomization is shown in Figure 4B (summary RR 0.25 [95% CI 0.09 to 0.66]). This includes data from 499 patients and suggests that telehealthcare reduced the risk of admission to hospital.

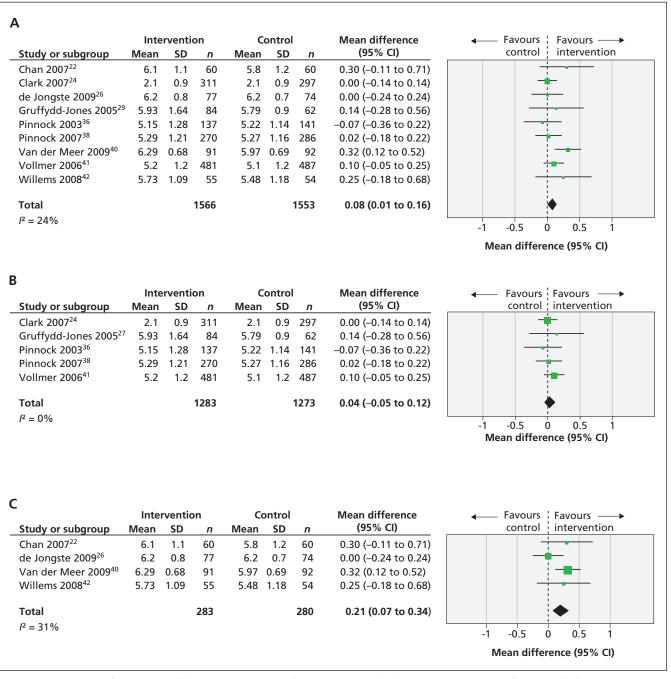


Figure 2: Forest plots of the mean differences and 95% confidence intervals (CIs) in the measurement of quality of life among patients with asthma as per Juniper's questionnaire (A), as suggested by studies investigating telehealthcare delivered by telephone only (B) and as suggested by studies investigating telehealthcare delivered by all other technologies (C). SD = standard deviation.

The results of studies examining symptoms as an outcome are summarized in the Table of Results in Appendix 2. The results suggest that symptom scores may be improved with telehealthcare. However, in many instances, there was no difference between groups.

#### Secondary outcomes: adverse events

There were few adverse events reported in the studies. Two people with asthma died during the intervention arm of one study,<sup>29</sup> but correspondence with the study's authors confirmed that these deaths were not related to asthma. This is

important, as it may be expected that if telehealthcare is used as a substitute for face-to-face care, then a reduction in the intensity of health care may place a patient at risk. Larger studies are required to address this concern more fully.

## Interpretation

#### **Main findings**

Our meta-analyses of the published trial evidence failed to show an appreciable impact of telehealthcare on disease-specific quality of life or risk of attendance at the emergency department

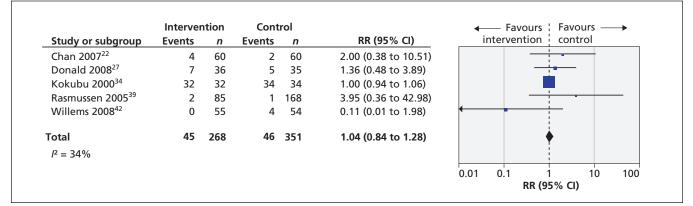


Figure 3: Forest plot of the risk ratios (RRs) and 95% confidence intervals (CIs) of the numbers of patients who visited the emergency department once or more over 12 months.

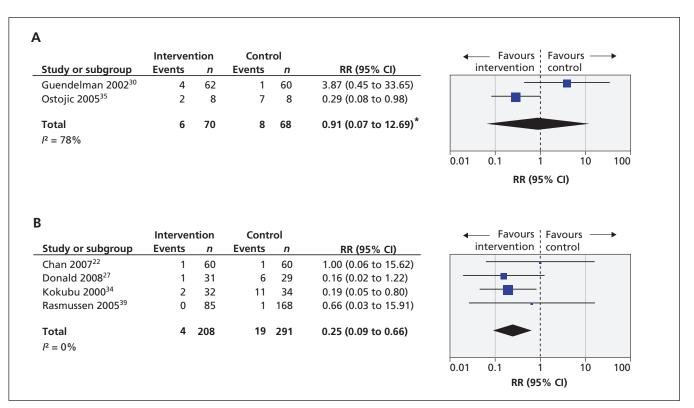


Figure 4: Forest plots of the risk ratios (RRs) and 95% confidence intervals (CIs) for the numbers of patients admitted to hospital once or more over 3 months (A), and the number of patients admitted to hospital once or more over 12 months (B).\*Because of high heterogeneity, analysis was performed using a random effects model. for people with asthma. However, meta-analysis did show that telehealthcare may result in a reduction in the risk of admission to hospital for asthma, particularly among people at high risk.

## Explanation and comparison with other studies

In contrast to our findings, a review by Duvvuri concluded that information and communication technologies can have a major role in helping a much broader section of the population of people with asthma.47 The inclusion criteria of that review were broader than ours, in that the authors searched for decision support and tools of patient education in addition to the technologies in which we were interested. Studies were summarized in narrative form and no meta-analyses were attempted. Duvvuri and colleagues also drew attention to some favourable analyses of cost effectiveness and patient satisfaction. In addition, they identified the remaining hurdle of physician licensing and reimbursement when care is delivered via telehealthcare. This is particularly an issue in countries where physicians claim a fee for service from a health insurance provider, such as in Canada and the United States. We would be more cautious in recommending rapid adoption and implementation of telehealthcare strategies without further evaluation.

#### Limitations

The first limitation to consider is our definition of telehealthcare. Our definition rules out several interventions that others may argue do constitute telehealthcare because it stipulates that a health care professional must be actively involved with the ongoing delivery of the intervention. Our definition excluded technologies for self care and self education and websites.

Our definition also included basic technologies, particularly the telephone. We justify the telephone as a legitimate form of telehealthcare because it very effectively enables personalized health care over a distance, and it has been included in many programs of telehealthcare. Telehealthcare does not have to be new, novel or sophisticated, and the telephone is a legitimate and well-researched medium for providing telehealthcare.

In general, the level of intervention may vary in telehealthcare, with tasks delegated to less senior, less expensive health care professionals and to patients themselves for self-care when their asthma is stable. This variation may lead to more effectively tailored care. For example, telehealthcare can be supported by computer algorithms when asthma is well controlled, or it can involve more sophisticated telemonitoring when a patient's condition is less stable (i.e., "hospital at home" monitoring). The benefits of telehealthcare are mediated by education, an enhanced therapeutic relationship, more intensive monitoring of the patient and feedback. The precise mixture of these elements has not been measured by the different studies in this review; however, these elements are important and they should be studied further as per the research framework for complex interventions of the United Kingdom's Medical Research Council.<sup>48</sup>

Only four studies could be included to assess the effect of telehealthcare on admission to hospital. This is either because the other studies were too small or the follow-up period was too short to include patients who were admitted to hospital, or because the studies included only patients with mild asthma and there were no admissions to hospital. Because a large number of different scales for symptoms were used, meta-analysis across studies was not done for this outcome. Likert-type patient-satisfaction scores were reported in a number of studies and generally reflected a high level of satisfaction. However, the disadvantage of such scales is that detailed information is not gathered because of the limitations of a longitudinal scale. Complementing this type of literature with future qualitative research will help us to understand what has been missed in terms of value from the perspective of the patients and that of physicians who deal with the less severe end of the spectrum of asthma.

# Conclusions and implications for further research

Telehealthcare is no worse than normal care in its ability to improve quality of life in carefully selected and triaged patients receiving primary and secondary care. It does not appear more able to improve quality of life than routine models of care, nor does it appear to reduce the number of visits a patient makes to the emergency department. Studies with larger intervention and control groups are needed to confirm these results with precision. We did, however, find that admissions to hospital decreased. It may be useful to consider focusing certain telehealthcare interventions on groups with higher risk. Further research should look at stratifying the risk of admission to hospital and relating it to the effectiveness of telehealthcare intervention.

Many of the patients in the control arms of the studies received enhanced face-to-face care for their asthma rather than usual care, so it was particularly challenging to show the benefits of telehealthcare in these comparisons. Future studies should make comparisons with usual care to best judge whether telehealthcare offers any improvement, or equivalence studies should be done if the population in the control group receives enhanced care. Considerably more research is also needed to investigate the cost effectiveness of telehealthcare-centred models of care.

#### References

- Pearce N, Sunyer J, Cheng S, et al. Comparison of asthma prevalence in the ISAAC and the ECRHS. *Eur Respir J* 2000; 16:420-6.
- Asher MI, Montefore S, Bjorkstén B, et al. Worldwide time trends in the prevalence of symptoms of asthma allergic rhinoconjunctivitis and eczema in childhood: ISAAC Phases One and Three repeat muli-country cross-sectional surveys. *Lancet* 2006;368: 733-43.
- 3. Anderson HR, Gupta R, Strachan DP, et al. 50 years of asthma: UK trends from 1955 to 2004. *Thorax* 2007;62:85-90.
- Masoli M, Fabian D, Holt S, et al. *Global burden of asthma*. GINA [The Global Initiative for Asthma]; 2003.
- 5. The future of asthma. *Lancet* 1997;350:1113.
- Anandan C, Nurmatov U, Sheikh A. Is the prevalence of asthma declining, systematic review of epidemiological studies. *Allergy* 2010;65:152-67.
- Simpson CR, Sheikh A. Trends in the epidemiology of asthma in England: a national study of 333,294 patients. J R Soc Med 2010;103:98-106.
- Punekar YS, Sheikh A. Establishing the incidence and prevalence of clinician-diagnosed allergic conditions in children and adolescent using routinely collected data from general practices. *Clin Exp Allergy* 2009;39:1209-16.
- Marks GB. Geographical heterogeneity of asthma. Int J Epidemiol 2001;30:179-80.
- Stewart AW, Mitchell EA, Pearce N, et al. ISAAC. The relationship of per capita gross national product to the prevalence of symptoms of asthma and other atopic diseases in children (ISAAC). *Int J Epidemiol* 2001;30:173-9.
- Weiland SK, Bjorkstén B, Brunekreef B, et al. Phase II of the International Study of Asthma and Allergies in Childhood (ISAAC II): rationale and methods. *Eur Respir J* 2004;24: 406-12.
- Gupta R, Sheikh A, Strachan D, et al. Burden of allergic disease in the UK: secondary analyses of national databases. *Clin Exp Allergy* 2004;34:520-6.
- Anandan C, Gupta R, Simpson C. C F, Sheikh A. Epidemiology and disease burden from allergic disease in Scotland: analyses of national databases. J R Soc Med 2009;102:431-42.
- Car J, Sheikh A. Email consultations in healthcare: 1- scope and effectiveness. *BMJ* 2004;329:435-8.
- Car J, Sheikh A. Email consultation in healthcare: 2- acceptability and safe application. *BMJ* 2004;329:439-42.
- McLean S, Sheikh A. Does telehealthcare offer a patient-centred way forward for the community-based management of longterm respiratory disease? *Prim Care Respir J* 2009;18:125-6.
- McLean S, Liu J, Pagliari C, et al. Telehealthcare for chronic obstructive pulmonary disease [protocol]. *Cochrane Database Syst Rev* 2008; updated 2011 Feb. 21.
- Miller EA. Solving the disjuncture between research and practice, telehealth trends in the 21st Century. *Health Policy* 2007; 82:133-41.
- Higgins J, Green S, editors. Cochrane handbook for systematic reviews of interventions. Hoboken: John Wiley & Sons; 2009.
- Barbanel D, Eldridge S, Griffiths C. Can a self-management programme delivered by a community pharmacist improve asthma control? A randomised trial. *Thorax* 2003;58:851-4.
- Bynum A, Hopkins D, Thomas A, et al. The effect of telepharmacy counselling on metered-dose inhaler technique among adolescents with asthma in rural arkansas. *Telemed J E Health* 2001; 7:207-17.
- Chan DS, Callahan CW, Hatch-Pigott VB, et al. Internet-based home monitoring and education of children with asthma is comparable to ideal office-based care: results of a 1-year asthma inhome monitoring trial. *Pediatrics* 2007;119:569-78.
- Chatkin JM, Blanco DC, Scaglia N, et al. Impact of a low-cost and simple intervention in enhancing treatment adherence in a Brazilian asthma sample. *J Asthma* 2006;43:263-6.
- Clark NM, Gong ZM, Si JW, et al. A randomized trial of a selfregulation intervention for women with asthma. *Chest* 2007;132: 88-97.
- Cruz-Correia R, Fonseca J, Lima L, et al. Web-based or paperbased self-management tools for asthma—patients' opinions and quality of data in a randomized crossover study. *Stud Health Technol Inform* 2007;127:178-89.

- de Jongste JC, Carraro S, Hop WC, et al. Daily telemonitoring of exhaled nitric oxide and symptoms in the treatment of childhood asthma. *Am J Respir Crit Care Med* 2009;179:93-7.
- Donald KJ, McBurney H, Teichtahl H, et al. A pilot study of telephone based asthma management. *Aust Fam Physician* 2008; 37:170-3.
- Donald KJ, McBurney H, Teichtahl H, et al. Telephone based asthma management; Financial and individual benefits. *Aust Fam Physician* 2008;37:272-75.
- Gruffydd-Jones K, Hollinghurst S, Ward S, et al. Targeted routine asthma care in general practice using telephone triage. Br J Gen Pract 2005;55:918-23.
- Guendelman S, Meade K, Benson M, et al. Improving asthma outcomes and self-management behaviors of inner-city children: a randomized trial of the Health Buddy interactive device and an asthma diary. *Arch Pediatr Adolesc Med* 2002;156: 114-20.
- Jan RL, Wang JY, Huang MC, et al. An internet-based interactive telemonitoring system for improving childhood asthma outcomes in Taiwan. *Telemed J E Health* 2007;13:257-68.
- Khan MSR, O'Meara M, Stevermuer TL, et al. Randomized controlled trial of asthma education after discharge from an emergency department. J Paediatr Child Health 2004;40:674-7.
- Kokubu F, Suzuki H, Sano Y, Kihara N, Adachi M. Telemedicine system for high-risk asthmatic patients. *Arerugi* 1999; 48:700-12.
- Kokubu F, Nakajima S, Ito K, et al. Hospitalisation reduction by an asthma tele-medicine system. *Arerugi* 2000;49:19-31.
- Ostojic V, Cvoriscec B, Ostojic SB, et al. Improving asthma control through telemedicine: A study of short-message service. *Telemed J E Health* 2005;11:28-35.
- Pinnock H, Bawden R, Proctor S, et al. Accessibility, acceptability, and effectiveness in primary care of routine telephone review of asthma: pragmatic, randomised controlled trial. *BMJ* 2003;326:477-9.
- Pinnock H, McKenzie L, Price D, et al. Cost-effectiveness of telephone or surgery asthma reviews: economic analysis of a randomised controlled trial. *Br J Gen Pract* 2005;55:119-24.
- Pinnock H, Adlem L, Gaskin S, et al. Accessibility clinical effectiveness and practice costs of providing a telephone option for routine asthma reviews: phase IV controlled implementation study. Br J Gen Pract 2007;57:714-22.
- Rasmussen LM, Phanareth K, Nolte H, et al. Internet-based monitoring of asthma: A long-term, randomized clinical study of 300 asthmatic subjects. J Allergy Clin Immunol 2005;115: 1137-42.
- van der Meer V, Bakker M, van den Hour W, et al. Internetbased self management plus education compared with usual care in asthma. Ann Intern Med 2009;151:110-20.
- Vollmer WM, Kirshner M, Peters D, et al. Use and impact of an automated telephone outreach system for asthma in a managed care setting. *Am J Manag Care* 2006;12:725-33.
- Willems DC, Moore MA, Jenkins JJ. The effectiveness of nurseled telemonitoring of asthma results of a randomized controlled trial. J Eval Clin Pract 2008;14:600-9.
- Willems DCM, Joore MA, Hendriks JJE, et al. Cost-effectiveness of a nurse-led telemonitoring intervention based on peak expiratory flow measurements in asthmatics: Results of a randomised controlled trial. *Cost Eff Resour Alloc* 2007;5:10.
- Willems DC, Joore MA, Hendriks JJ, et al. Process evaluation of a nurse-led telemonitoring programme for patients with asthma. J Telemed Telecare 2007;13:310-7.
- Pinnock H, Sheikh A, Bawden R, et al. Cost effectiveness of telephone vs face to face consultations for annual asthma review: randomised controlled trial in UK primary care [abstract]. *Eur Respir J* 2003;22(Suppl 45).
- Phanareth K, Rasmussen L, Nolte H, et al. Using the internet as a tool for the management of asthma disease. *Eur Respir J* 2002; 20(Suppl 38):54s.
- Duvvuri VR, Jianhhong W. Information and communication technology developments in asthma management: a systematic review. *Indian J Med Sci* 2007;61:221-41.
- Craig P, Dieppe P, Macintyre S, et al. Developing and evaluating complex interventions: the new Medical Research Council guidance *BMJ*. 2008;337:a1655. doi: 10.1136/bmj.a1655.

**Competing interests:** Susannah McLean has received an honorarium for lectures and has been reimbursed for travel and meetnig expenses related to speaking engagements about telehealthcare. Claudia Pagliari has received a grant from the National Health Service Connecting for Health Evaluation Program. Aziz Sheikh was involved in some of

the studies included in this review, so he did not take part in the assessment of their quality during our analysis. He has received a grant from the National Health Service Connecting for Health Evaluation Programme. He had full access to all relevant data and had final responsibility for the decision to submit this report for publication. This report is independent research supported by the National Institute of Health Research. The views expressed in this publication are those of the authors and not necessarily those of the National Health Service, the National Institute of Health Research or the Department of Health. No other competing interests were declared.

Affiliations: From the Allergy and Respiratory Research Group (McLean, Chandler, Nurmatov, Liu, Sheikh) and the eHealth Research Group (Pagliari, Sheikh), Centre for Population Health Sciences, the University of Edinburgh, Edinburgh, UK; and the eHealth Unit (Car), Imperial College London, London, UK **Contributors:** Aziz Sheikh conceived of the review. Susannah McLean wrote the protocol with oversight from Joseph Liu, Claudia Pagliari and Josip Car. Susannah McLean and David Chandler searched for and selected the studies used. Susannah McLean and Ulugbek Nurmatov extracted the data. Susannah McLean wrote up the results. Josip Car commented on the draft. All of the authors approved the final manuscript submitted for publication.

**Funding:** This work was supported by grants from the Chief Scientist's Office Scotland, the National Health Service Connecting for Health Evaluation Programme (NHS CFHEP 001) and the Edinburgh Medical Research Council Trials Methodology Hub (G0800803). Susannah McLean was supported by a National Health Service Education for Scotland Clinical Academic Fellowship. The funding agencies had no role in designing or conducting this study, the collection, management, analysis and interpretation of the data, or the preparation, review or approval of the manuscript.